Best Practices for Kleanbowl with Unruly Pets

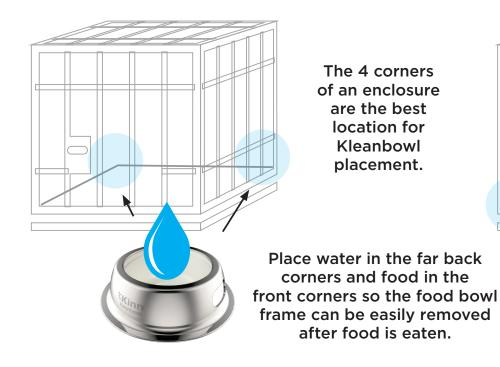
1: Choose the right size Kleanbowl.

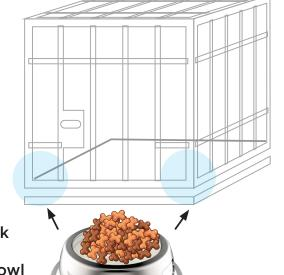


16oz = pets 30lbs or less

32oz = pets over 30lbs

2: Choose the right placement for food & water.



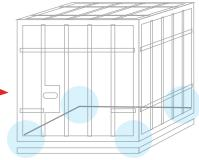




CHECK OUT THE STAFF TRAINING VIDEO AT **KleanbowlStaffTraining.com**


3: Place finger-port hole facing away from the pet.





The finger-port holes should face the corners of the enclosure.

4: Remove empty refills from food bowls as soon as possible and hang frame on enclosure.



S-hooks or Command hooks are recommended for hanging. We recommend using eco-friendly wipes.

5: Sandwich the refill between two frames.



Only if necessary for the top 5% of rambunctious dogs.

6: Replace refills every 24 hours.

